## **Morning Comment**

AIB Treasury Economic Research Unit



Monday 02 December 2024 07:32 am

## US labour market report due this week

A holiday shortened week in the US and a relatively sparse data schedule on both sides of the Atlantic contributed to muted price action throughout large periods of last week. Against this backdrop, the Euro Stoxx 50 gained 0.3% on the week, while the S&P 500 rose by 1.1%.

Of the limited data release to note, both US core-PCE and Eurozone flash HICP inflation printed broadly in-line with the consensus. Core-PCE rose to 2.8% in October. Meantime, headline HICP inflation rose to 2.3%, while the core rate accelerated to 2.8% in November. However, neither release had a major impact on financial markets last week.

On the currency front, month-end flows appear to have been the main driver of the moves last week. At the same time, the yen was supported by some hawkish BoJ remarks and an increase jump in the Tokyo measure of inflation. Overall, the dollar was under some downward pressure, falling by circa 1% against the euro and sterling. Meanwhile, the yen gained around 3% versus the dollar.

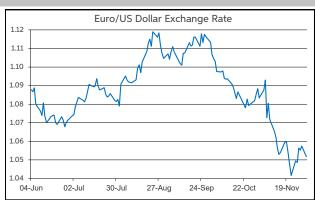
However, as trading gets underway this morning, the euro has started this week on the back-foot, while the dollar has recouped some of its losses. This is reflected by EUR/USD operating down near \$1.05. EUR/GBP is below 83p. Elsewhere, GBP/USD is changing hands between \$1.26-1.27. USD/JPY is at the ¥150 mark.

Turning to the week ahead, the main release of note will be the US labour market report for November. The latest US manufacturing and non-manufacturing ISMs are also due. Remarks from a number of Fed officials will also warrant close attention.

Daniel Noonan, Economist, AIB

Today's Opening FX Rates				
		% Change		
		Day *	End 2023	
EUR/USD	1.0517	-0.47	-4.70	
EUR/GBP	0.8284	-0.36	-4.43	
GBP/USD	1.2693	-0.09	-0.28	
GBP/EUR	1.2068	0.36	4.64	
USD/JPY	150.13	0.03	6.43	
EUR/JPY	157.91	-0.45	1.47	
* v Previous Day's European Open				
See Next Page for More Rates				

Opening Interest Rates						
		Money Market		Swap Rates		
	Base Rate	1-Mth	3-Mth	1-Yr	2-Yr	5-Yr
USD	4.63	4.52	4.46	4.23	4.31	4.07
EUR	3.40	3.00	2.93	2.29	2.11	2.06
GBP	4.75	4.69	4.65	4.36	4.35	4.08









All rates quoted are indicative market rates

See Next Page For More Rates & Charts

FX Spot Karl Cooke FX Options Mark Tuite Reuters AIBG.I Morning Comment John Fahey john,j.fahey@aib.ie

## **Opening Levels**



Euro	
EUR/GBP	0.8284
EUR/USD	1.0517
EUR/JPY	157.91
EUR/SEK	11.5185
EUR/DKK	7.4585
EUR/NOK	11.6575
EUR/CHF	0.9298
EUR/AUD	1.6173
EUR/HKD	8.184
EUR/CAD	1.4748

Sterling				
GBP/EUR	1.2068			
GBP/USD	1.2693			
GBP/CAD	1.7797			
GBP/NZD	2.1483			
GBP/JPY	190.56			
GBP/SEK	13.8925			
GBP/DKK	8.9992			
GBP/NOK	14.061			
GBP/CHF	1.1224			
GBP/AUD	1.9512			

Dollar					
USD/JPY	150.13				
USD/CAD	1.4023				
USD/CHF	0.8841				
USD/CNY	7.268				
USD/BRL	5.973				
USD/RUB	106				
USD/INR	84.673				
AUD/USD	0.6501				
NZD/USD	0.5904				



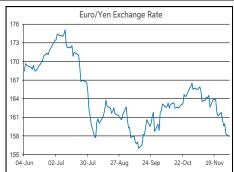
US Swap Curve

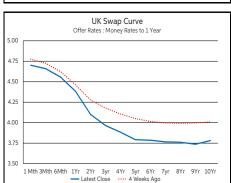
4.75

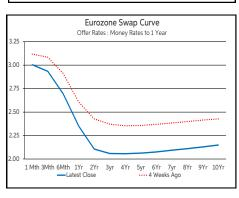
4.25

3.75

3.50







1 Mth 3Mth 6Mth 1Yr 2Yr 3yr 4Yr 5yr 6Yr 7yr 8Yr 9Yr 10Yr
— Latest Close ···· 4 Weeks Ago



	Debt Markets					
			Change bps			
	Close	Day	4 Weeks	End 23		
10 Year Yield %						
US	4.19	-5	-17	+33		
Germany	2.09	-4	-32	+6		
UK	4.25	-3	-20	+71		
Ireland	2.41	-4	-34	+4		
Belgium	2.68	-5	-32	-1		
France	2.89	-5	-27	+34		
Italy	3.28	-7	-41	-42		
Spain	2.79	-5	-33	-20		
Portugal	2.55	-6	-31	-24		
Greece	2.95	-3	-34	-12		
5 Year Swap %						
US	4.00	-8	-10	+21		
Eurozone	2.06	-6	-29	-37		
UK	4.06	-6	-21	+41		
2 Year Swap %						
US	4.26	-4	+2	-8		
Eurozone	2.11	-5	-32	-69		
UK	4.35	-4	-11	+8		
10 Year Governmen	nt Bond Spread	s to Benchr	nark bps			
Ireland	32	-0	-2	-2		
Belgium	60	-2	-1	-7		
France	81	-2	+5	+28		
Italy	119	-3	-9	-48		
Spain	70	-2	-1	-26		
Portugal	46	-2	+0	-30		
Greece	87	+1	-2	-18		

Commodities					
		% Change			
	Close Day 4 Weeks End 2				
Brent Oil	72.94	-0.46	-0.22	-5.32	
West Texas Oil	71.65	-0.17	-1.90	-1.27	
Gold\$	2653.5	+0.48	-2.98	+28.65	

This publication is for information purposes and is not an invitation to deal. The information is believed to be reliable but is not guaranteed. Any expressions of opinions are subject to change without notice. This publication is not to be reproduced in whole or in part without prior permission. In the Republic of Ireland it is distributed by Allied Irish Banks, p.l.c. In the UK it is distributed by Allied Irish Banks, p.l.c. and Allied Irish Bank (GB). In Northern Ireland it is distributed by Allied Irish Bank (NI). In the United States of America it is distributed by Allied Irish Banks, p.l.c. Allied Irish Banks, p.l.c., incorporated in Northern Ireland. Registered Office 92 Ann Street, Belfast BT1 3HH. Registered Number NI018800. Authorised by the Prudential Regulation Authority and regulated by the Financial Conduct Authority and the Prudential Regulation Authority. In the United States of America, Allied Irish Banks, p.l.c., New York Branch, is a branch licensed by the New York State Department of Financial Services. Deposits and other investment products are not FDIC insured, they are not guaranteed by any bank and they may lose value. Please note that telephone calls may be recorded in line with market practice.